

### RS232/RS485/RS422 Over Fiber Optic Modem

**MW80F** 

### 1-port RS232/RS485/RS422 Over Fiber Converter, Din-Rail

#### Features

- Support 1-port RS-232/RS-485/RS-422 to Fiber;
- Support EIA RS-232, RS-485, RS-422 Standard;
- Plug-and Play(hot-pluggable);
- ST/SC/FC fiber optic connectors optional;
- Fiber optic range up to 20KM;
- 600W surge protection;
- 15kv static protection(ESD);
- Signal flow is automatically identified and transparently transmitted;
- Imported optical transceiver module to ensure the transmission distance;
- The baud rate adapts without changing the user protocol;
- Industrial design, aluminum housing;
- Support DIN-Rail installation;
- Support DC5-30V or AC/DC 220V;
- Working temperature range:-40~85°C;
- Warranty:5years



### > Introduction

MW80F is a rugged, industrial grade, multi-functional, Din-Rail RS-232/RS-485/RS-422 to single-mode fiber optic converter which can converts either full-duplex, half-duplex RS-485 or full-duplex RS-422 data up to 20km. the device is fully plug-and-play, no need for software drivers and enables the serial transmit and receive data signals.

MW80F resistant to radio and electrical interference, such as EMI/RFI, transient surges and ground loops, built-in 600W surge protection, 15KV ESD and circuit protection, and it overcomes the limitations of conventional point-to-point fiber network and expands the serial data network in terms of distance, flexibility and reliability, widely used in various industrial controls, distributed data acquisition and other occasions, especially suitable for power system automation, traffic control and other departments.

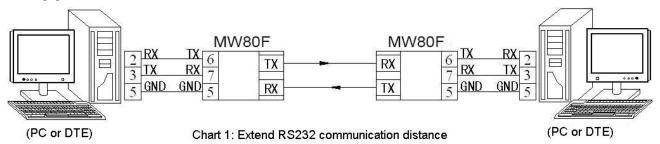
## Application Industries

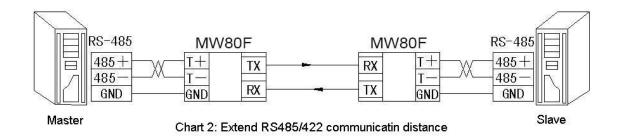
- Industrial Automation
- Intelligent transportation supervisory system (ITS)
- High-speed Way supervisory/Tele-Communication System
- Long-distance broadcast television transmission system
- Security Surveillance
- Electric Power Industry
- Rail transportation industry

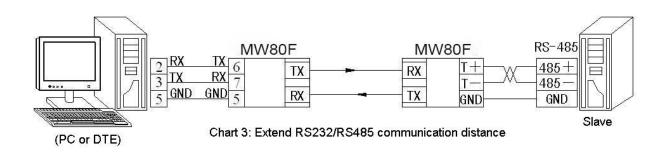
# > Specification

Technical parameters					
Standard	Compliant with EIA RS-232, RS-485, RS-422				
Interface	Serial Port: Meet RS-232/RS-422/RS-485 Physical characteristics, 7 ways Industrial terminal block				
	Optical interface: Single/multi-mode optional, SC/ST/FC connector optional				
Baud Rate	300bps~115.2Kbps, rate adaptive signal				
LED Indicator					
Power indicator	POW				
Data transmission indicator	TX, RX				
Power					
Power Supply	DC5~30V				
Interface	BNC coaxial input, industrial terminal block				
Power	<1W				
Overload protection	Support				
Lightning protection	600W				
Static protection	15KV				
Physical Characteristics					
Shell	Aluminum housing				
Dimension	126mm×34mm×72mm(H*D*W)				
Weight	460g				
Transmission distance					
6	RS-232, 15m@9600bps				
Serial port line	RS-422/RS-485, 1.2km@9600bps				
Multi-mode fiber	1310nm, 2Km				
Single mode fiber	1310nm, 20Km, 1550nm, 40km/60km/80km/100km				
Working Environment					
Working Temp	-40~85°C				
Storage Temp	-40~85°C				
Relative Humidity	5%~95% (no-condensation)				
Warranty					
Warranty	5 Years				
Certification	CE, FCC, RoHS				

# > Application







### PIN Setting:

The RS232/485/422 signal port is 7 pins industrial terminal block, definition as below:

Pin	1	2	3	4	5	6	7
Definition	T+	T-	R+	R-	GND	TXD	RXD
Signal	RS-485/RS-422					RS-232	

## Ordering Information

Model NO.	Description
MW50F	1-port RS232/RS485/RS422 Over Fiber Modem, single fiber,20km, DC5-30V
MW80F	1-port RS232/RS485/RS422 Over Fiber Modem, single fiber, 20km, DC5-30V or AC/DC 220V, Din-Rail
MWF501-D	1-port RS232/RS485/RS422 Over Fiber Modem, single fiber,20km, DC12-48V, AC/DC 220V, Redundant Ring

## Packing List

- RS232/RS485/RS422 Over Fiber Modem \*1
- User manual \* 1
- Certificate of quality \* 1
- Warranty card \* 1