





IES6220 Series

DIN-Rail or Wall Mounting

20-port 100M/Gigabit Layer 2 Managed Industrial PoE Ethernet Switch

- Support 4 Gigabit SFP slots and 16 100M copper ports (optional PoE)
- The maximum power of single PoE port is 30W
- Adopt SW-Ring patent technology, support single ring, coupling ring, chain, Dual-homing, automatic recovery time of network failure < 20ms
- Support optional AC/DC power supply, DC dual power supply redundancy
- Support -40~75℃ wide operating temperature range

















Introduction

IES6220 series are 20-port 100M/Gigabit layer 2 managed industrial Ethernet switches. This series provide 100M copper port (optional PoE) and Gigabit SFP slot, and the PoE power supply conforms to the protocol standard of IEEE802.3af/at. They also adopt DIN-Rail or wall mounting, which can meet the requirements of different scenes.

Network management system supports various network protocols and industrial standards, such as STP/RSTP, 802.1Q VLAN, QoS, LLDP, PoE Configuration, IGMP Static Multicast, Port Trunking, Port Mirroring, etc. It also possesses complete management functions, including Port Configuration, Port Statistics, Access Control, Network Diagnosis, Rapid Configuration, Online Upgrading and so on, and supports CLI, WEB, Telnet, SNMP and other access methods. It can provide users with good experience with friendly design of network management system interface, simple and convenient operation.

This series support optional AC/DC power supply. And DC power supply is two independent power supply circuits which can ensure the normal operation of the device when one power supply fails. When power supply or port has link failure, ALM indicator will be bright and send out alarm, meanwhile, alarm device connected to the relay will send out alarm for rapid scene troubleshooting. Hardware adopts fanless, low power consumption, wide temperature and voltage design and has passed rigorous industrial standard tests, which can suit for the industrial scene environment with harsh requirements for EMC. It can be widely used in smart grid, rail transit, smart city, safety city, new energy, intelligent manufacturing and other industrial fields.

Features and Benefits

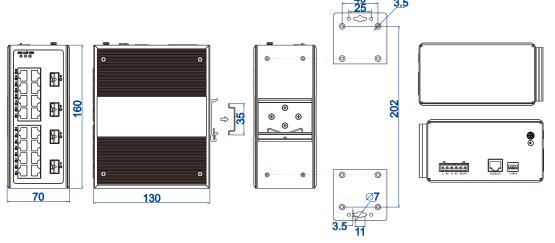
- SNMPv1/v2c is used for network management of various levels
- Port mirroring can conduct data analysis and monitoring, which is convenient for online debugging
- QoS supports real-time traffic classification and priority setting
- LLDP can achieve automatic topology discovery, which is convenient for visual management
- File management is convenient for rapid configuration and online upgrade of the device
- Port statistics can be used for the port real time traffic statistics
- User password can conduct user hierarchical management to improve the device management security
- E-mail alarm is convenient for rapid fault discovery during remote management
- DHCP server can be used for distributing IP address with different strategies
- Storm suppression can restrain broadcast, unknown multicast and unicast
- Relay alarm is convenient for troubleshooting of construction site
- VLAN is used for simplifying network planning

- Port Trunking and LACP can increase network bandwidth and enhance the reliability of network connection to achieve optimum bandwidth utilization
- Bandwidth management can reasonably distribute network bandwidth, preventing unpredictable network status
- IGMP Snooping and static multicast can be used for filtering multicast traffic to save the network bandwidth
- SW-Ring and STP/RSTP can achieve network redundancy, preventing network storm
- Log management records the information of booting, operation and connection
- Optical fiber diagnosis and troubleshooting can be conducted via SFP DDM
- PoE could power device over Ethernet, thus decreasing the cable connection of powered devices
- SFP DDM can carry out network diagnosis and troubleshooting

Dimension

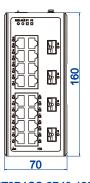
Unit:mm

AC power supply

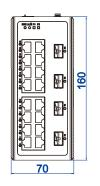


IES6220-16T4GS-P220

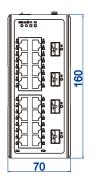
DC power supply



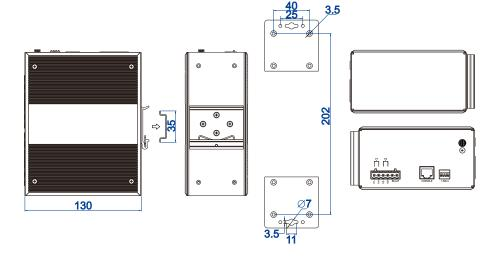
IES6220-8T8P4GS-2P48-120W IES6220-8T8P4GS-2P48-200W IES6220-8T8P4GS-2P24-120W



IES6220-16T4GS-2P48



IES6220-16P4GS-2P48-120W IES6220-16P4GS-2P48-200W IES6220-16P4GS-2P24-120W



Specification

IEEE 802.3 for 10Base-T
IEEE 802.3u for 100Base-TX
IEEE 802.3z for 1000Base-X
IEEE 802.3x for Flow Control
IEEE 802.1D for Spanning Tree Protocol
IEEE 802.1w for Rapid Spanning Tree Protocol
EEE 802.1Q for VLAN
IEEE 802.1p for CoS
IEEE 802.3ad for LACP
IEEE802.1AB for LLDP
IEEE 802.3at for PoE
IEEE 802.3at for PoE+

Management

SNMP v1/v2c Centralized Management of Equipment, Port Mirroring, QoS, LLDP, DHCP Server, File Management, Port Statistics

Security

Classification of User Permissions, Port Alarm, Power Supply Alarm, Storm Suppression, Security Management, E-mail Alarm, Network

	Diagnosis, SFP DDM				
Switch Function	802.1Q Vlan, Static Port Aggregation, Bandwidth Management, Flow Control				
Unicast / Multicast	Static Multicast, IGMP-Snooping				
Redundancy Protocol	SW-Ring, STP/RSTP				
Time Management	SNTP				
PoE	The maximum power of single PoE port: 30W The power supply pin of PoE: V+, V-, V+, V- correspond to Pin 1, 2, 3, 6				
Interface	100M copper port: 10/100Base-T(X), RJ45, Automatic Flow Control, Full/half Duplex Mode, MDI/MDI-X Autotunning 100M PoE copper port: 10/100Base-T(X) RJ45, automatic flow control, full/half duplex mode, MDI/MDI-X autotunning, POE port, output power of 15W or 30W Gigabit SFP port: 1000Base-SFP Console port: CLI command line management port (RS-232), RJ45 Alarm port: 6-pin 5.08mm pitch terminal blocks, including 2-pin alarm terminal blocks, support 1 relay alarm output, current carrying capacity is 1A@30VDC or 0.3A@125VAC				
LED Indicator	Running Indicator, Port Indicator, Power Supply Indicator, Alarm Indicator, PoE Indicator (only for PoE products)				
Switch Property	Transmission mode: store and forward MAC address: 8K Packet buffer size: 3Mbit Backplane bandwidth: 12.8G Switch time delay: <10µs				
Power Requirement	Optional 24VDC, 48VDC or 220VAC, 6 pins 5.08mm pitch terminal blocks, including 4 pins power supply terminal blocks DC dual power supply redundancy, anti-reverse connection				
Power Consumption	DC products ■ No-load: ≤157W@48VDC ■ Full-load: ≤157.2W@48VDC AC products				

Your Reliable Industrial Communication Expert

Warranty

5 years

	No-load: ≤9.2W@220VACFull-load: ≤9.6W@220VAC					
Environmental Limit	Operating temperature range: -40~75°C Storage temperature range: -40~85°C Relative humidity: 5% ~ 95%(no condensation)					
Physical Characteristic	Housing: IP40 protection, metal Installation: DIN-Rail or wall mounting Dimension (W x H x D): 70mm×160mm×130mm Weight: ≤1.6kg					
Industrial Standard	 IEC 61000-4-2 (ESD), Level 3 Air discharge: ±8kV Contact discharge: ±6kV IEC 61000-4-4 (EFT), Level 3 Power supply:±2kV Ethernet port: ±1kV Relay: ±2kV IEC 61000-4-5 (Surge), Level 3 Power supply: common mode±2kV, differential mode±1kV Ethernet port: common mode±2kV, differential mode±1kV Relay: common mode±2kV, differential mode±1kV Shock: IEC 60068-2-27 Free fall: IEC 60068-2-32 Vibration: IEC 60068-2-6 					
Certification	CE, FCC, RoHS					

Ordering Information

Model	100M Copper	100M POE Copper	Gigabit SFP	Power Supply	PoE Power
	Port	Port	Slots		
IES6220-16T4GS-2P48	16	-	4	12~48VDC dual power supply	-
IES6220-16T4GS-P220	16	-	4	85~264VAC single power supply	-
IES6220-16P4GS-2P48-120W	-	16	4	48VDC dual power supply	120W
IES6220-16P4GS-2P48-200W	-	16	4	48VDC dual power supply	200W
IES6220-16P4GS-2P24-120W	-	16	4	24VDC dual power supply	120W
IES6220-8T8P4GS-2P48-120W	8	8	4	48VDC dual power supply	120W
IES6220-8T8P4GS-2P48-200W	8	8	4	48VDC dual power supply	200W
IES6220-8T8P4GS-2P24-120W	8	8	4	24VDC dual power supply	120W



Address: 3/B, Zone 1, Baiwangxin High Technology Industrial Park, Song Bai Road,

Nanshan District, Shenzhen, 518108, China

TEL.: +86-755-26702668 ext 835 FAX: +86-755-26703485

E-mail: ics@3onedata.com Website: www.3onedata.com

◀ Please scan our QR code for more details

*Product pictures and technical data in this datasheet are only for reference. Updates are subject to change without prior notice. The final interpretation right is reserved by 3onedata.